





Teaching our students about compliments is highly important in our classroom. Of course it's always easier to point out what they *don't* like...But, we have found we have to purposefully teach our first graders how to see the good in one another by pointing out what they *do* like. So, we came up with an idea to teach our kids how to pay compliments to their classmates.

## Introducing... Compli-Mats


Get it?


Compliments written on a 12x18 piece of construction paper, about the size of a place mat.


## Compliments + Place mat = Compli-Mats!


The kids eat it up. Just print, enlarge on a copy machine (we enlarge by 130%) and go! For complete details and pictures in action, please visit our blog post ~ <a href="http://bit.ly/complimats">http://bit.ly/complimats</a>




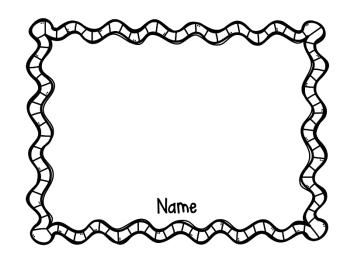












Thank you for downloading our "Compli-mats". We would really appreciate you taking a quick moment to leave us feedback. Please let us know if you have any questions regarding your download. Thanks so much!



flutteringthroughfirstgrade@gmail.com

Visit Our Blog for more fun activities!

www.flutteringthroughfirstgrade.com

Follow Us on Facebook

www.facebook.com/flutteringthroughfirstgrade

Come Pin with Us!

www.pinterest.com/fluttering lst

## Clipart & Fonts Credits









©2016 Fluttering Through First Grade -

All rights reserved. Purchase of this unit entitles the purchaser the right to reproduce the pages in limited quantities for classroom use only. Duplication for an entire school, an entire school system or commercial purposes is strictly forbidden without prior written consent from the publishers. flutteringthroughfirstgrade@gmail.com